

Overview

Electra Private Equity PLC ("Electra") is an approved Investment Trust, quoted on the London Stock Exchange since 1976. As at 31 March 2019, Electra's net assets were £195 million and its NAV per share was 509p.

Investment Objective and Policy

Electra's investment objective is to follow a realisation strategy, which aims to crystallise value for shareholders, through balancing the timing of returning cash to shareholders with maximisation of value. The Company will not make any new investments but will continue to support its existing investments to the extent required in order to optimise returns.

The Company will retain sufficient cash to meet its obligations and to support its portfolio assets, with cash from realisations being invested in AAA rated money market funds pending utilisation or return to shareholders.

Should it be appropriate to utilise gearing in order to optimise

Key Company Information Listed 1976 Financial year end 30 September GB0003085445 **SEDOL Number** 0308544 Ticker/EPIC code **ELTA**

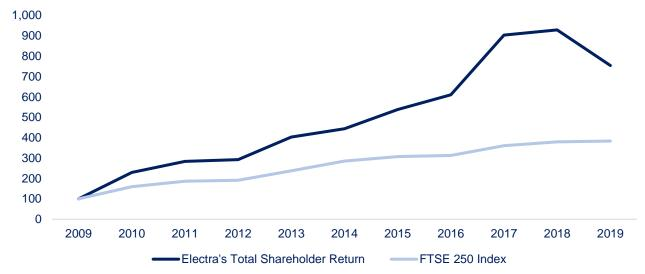
Key Financials					
NAV p	er share (basic and diluted)	509p			
Net as	set value	£195.0m			
Share	price	325.0p			
Shares	s in issue	38,282,763			
Marke	t capitalisation	£124.4m			
Cash r	returned to shareholders*	£2.0bn			
	ing charges**	1.0%			

^{*}Since 1 October 2016, including a special dividend paid in April 2019
**Annualised on-going charges over average undiluted net asset value in the year

the balance between timing of returning cash to shareholders and maximisation of value the Company will maintain gearing below 40% of its total assets.

Performances

Total Shareholder Return versus FTSE 250 Index as at 31 March 2019



Total Returns

- Otal Hotalile					
As at 31 March 2019	Six months	One year	Three years	Five years	Ten years
NAV per share					
Electra	4%	(14)%	26%	94%	275%
Share price					
Electra	(24)%	(19)%	24%	70%	666%
FTSE 250 Index	(6)%	(2)%	13%	17%	200%
FTSE All-Share Index	(4)%	2%	17%	12%	101%

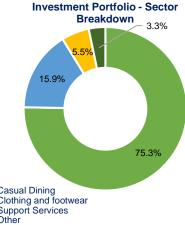
Performance calculated on a total return basis with dividends reinvested.

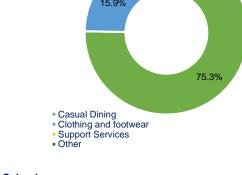
FACT SHEET 31 MARCH 2019

Eair Value

Key Investments

As at 31 March 2019	Fair value £m	%
TGI Fridays	132	75.3
Hotter Shoes	28	15.9
Special Product Company	7	4.2
Sentinel Performance Solutions	2	1.3
Other buyout investments	3	1.9
Debt	1	0.7
Fund	1	0.3
Secondaries	1	0.4
Total Investment Portfolio	175	100.0





Calendar

Half year results announced	May 2019
Annual results announced	December 2019
Annual General Meeting	February 2020

Board of Directors

Neil Johnson (Chairman)

Gavin Manson (Chief Financial Officer)

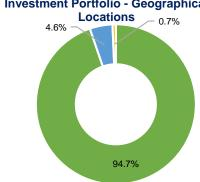
David Lis

Edward Bramson

Linda Wilding

Paul Goodson





- United Kingdom
- United States Continental Europe

Contact

Electra Private Equity PLC First Floor, 50 Grosvenor Hill London, W1K 3QT +44 (0)20 3874 8300

info@electrapeplc.com www.electraequity.com

Joint Stockbrokers

Morgan Stanley and HSBC

Investor Relations

ir@electrapeplc.com

Important Information

Please remember that past performance is not necessarily a guide to the future and that the value of shares and the income from them can go down as well as up. Exchange rates may also cause the value of underlying overseas investments to go down as well as up. Where investment is made in emerging markets, their potential volatility may increase the risk to the value of, and the income from the shares. Investments in technology related stocks can be more volatile than investments in more established companies. The principal investments held by Electra are private equity investments, property and private equity funds which are illiquid assets. Above average share price movements can be expected.

As part of its investment strategy, Electra may from time to time borrow money (known as gearing) to finance the purchase of investments for its portfolio. In addition, Electra's underlying investments may themselves be heavily geared which may mean that the valuation of these investments will therefore be affected by the level of interest rates and by the level of equity markets The level of gearing of Electra itself and by its underlying investments may, depending on the sums involved, have a significant impact on the value of Electra's shares, such that you may not get back the amount you originally invested. The share price of Electra may trade at a discount to the underlying net asset value of the shares. No information contained in this publication shall form the basis of, or be relied upon in connection with, any offer or commitment whatsoever in any jurisdiction. Nothing in this publication constitutes an offer to sell or a solicitation of any offer to buy any securities of Électra Private Equity PLC in the United States or any other jurisdiction. We do not offer investment advice. If you are unsure of the meaning of the above information, you should consult your own independent financial advisor.